









Comic Action



Activities



Cute Animals













Check out the special poster in this issue! You will also see Max holding up his flag where puzzles and comics have been created just for you.

SHARE WHAT YOU THINK OF THIS MAGAZINEI

Ask a parent or guardian for their help to visit LEGO.com/LIFESURVEY today!





LEGO° Life Magazine

For information about LEGO* Life visit **LEGO.com/life**

For questions about your membership visit **LEGO.com/service** or call **1-877-518-5346**



PO Box 1138 Enfield, CT 06082



PO Box 600 Markham, ON L3R 8G8



(US/CA)

LEGO, the LEGO logo, the Brick and Knob configurations, the Minifigure, the FRIENDS logo, the MINIFIGURES logo and MINIAGO are trademarks and/or copyrights of the LEGO Group. 82021 The LEGO Group. All rights reserved.



LOOK!

Look for these icons on activity pages. They will tell you if the activity is easy, hard, or somewhere in between. Try them all and see how you do! If you get stuck, the answers can be found on page 27.



LEVEL 1Easy



Somewhere in-between



LEVEL 3 Hard

TO DO LIST!

Tick off the boxes as you finish the fun puzzles and activities in this issue!

- Color Bowser
 - Spot the mystery pig
- City find-it
- Dog or cat quiz
- ___ Dog of cat quiz
- Match the minifigure
- Hang a poster on your wall
- Learn the way of the Ninja

- **Build your own animal**
- Create your own art
- Find all the pages with Max
- holding a flag
- Build a Cool Creation
- Submit your Cool Creation
- Write Max a letter

Don't have the LEGO° Life app yet?



You can download it today for **FREE** from one of the app stores and sign in with your LEGO* Account.







Apple and the Apple logo are trademarks of Apple Inc., registered in the U.S. and other countries. App Store is a service mark of Apple Inc. Google Play is a trademark of Google Inc.

this symbol in the Magazine!



When you see it, you'll know that page includes a LEGO set that features Instructions PLUS interactive digital building instructions!

1 Download the Free LEGO Life app.



2 Scan the
QR code on the
instructions
booklet of your
LEGO set, or enter
the set number
into the app.



3 Once that's done, tap on the image of the set you just entered and start building!

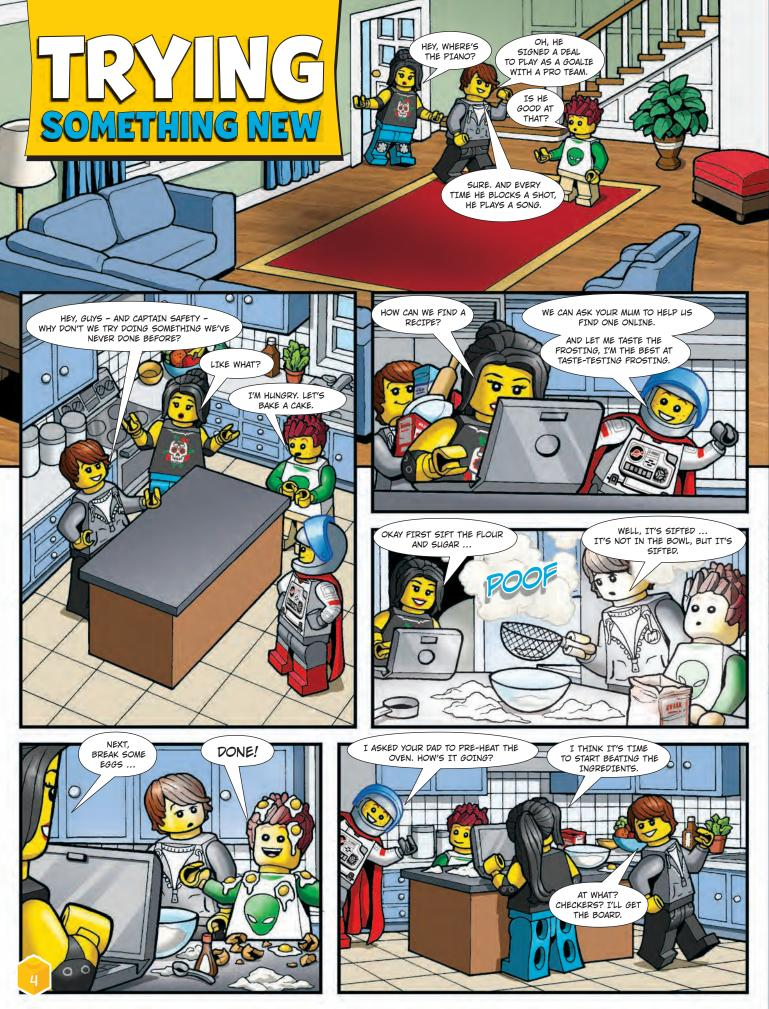



Hi, I'm Captain Safety!

Want to know more about how you can stay safe online? Look for me in the LEGO Life app for tips on

what you and your parents can do to make sure time online is fun and safe for everyone.

CAPTAIN SAFETY
IS HERE TO HELP,
TODAY AND EVERY DAY.
SAFER INTERNET DAY
IS 9 FEBRUARY!





SUPER FUN WITH LEGO® SUPER MARIO™!







LEGO° Mario's enemy, Bowser, is back to make more trouble. Color him in and help Mario defeat him.




Make your way to the FINISH flag by following the sequence pattern through the chart. You can move up, down, sideways or diagonally.

SEQUENCE PATTERN









START



SPOT THE DIFFERENCE

Can you find all the things that are different between these two scenes? There are 5 in total.

D

В

0

R

R

В

Υ

M

X

0

В

0

П

0





G

W

R

0

R

M

X

Α

U

В

0

W

S

Ε

R

Y

D

M

EGO° SUPER MARIO™ **WORD SEARCH**

Can you find the names of these LEGO® Super Mario™ characters in this puzzle?

Mario

Goomba

Bowser

Dry Bones

Toad

Yoshi

Воо

Spiny



TM & © 2021 Nintendo.





IT'S YOUR DREAM PIG HOUSE

Alex knows all about taking care of pigs and built this Pig House to help keep them safe from the Creepers™. There is even a garden full of tasty carrots and a fence to make sure the pigs don't run away!



Spot the Mystery Pig

A pig from a neighboring flock has wandered into Alex's yard, looking for food. Can you find the mystery pig from these clues?

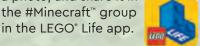
The pig:

- ☐ Is wearing a saddle
- ☐ Has spots
- ☐ Likes carrot tops
- ☐ Likes to eat alone
- ☐ Has long legs



Make Your Pigs Happy

We built a giant carrot just to give our pigs a special gift.
What would you build? A pig pen? Pig roller coaster? Pig spa? Build something awesome, take a photo, and share it in the #Minecraft" group











Are You a Cat Person or a Dog Person?

Take this quiz and find out!

- 1 You like having an animal friend who is:
 - A. Often noisy and running all over
 - B. Often quiet and likes to sleep a lot
- 2 It's Saturday morning. Would you rather:
 - A. Get up really early and go for a walk
 - B. Sleep in
- 3 You prefer:
 - A. A pet who likes to go outside
 - B. A pet who is okay with staying inside
- 4 Would you rather have:
 - A. A pet who might chew your slippers?
 - B. A pet who might climb the curtains?
- 5 The cutest thing in the world is:
 - A. A puppy
 - B. A kitten

Scoring

If you answered **A** more often, you are a dog person. If you answered **B** more often, you are a cat person.



Give Your Pet Some Love this Valentine's Day!

Show your pet how much you love them this Valentine's Day. You might build a model of your pet or a special gift for them. Share your LEGO' build in the #Animal stuff group in the LEGO Life app.

ANIMALS AT WORK

Did you know that animals can have jobs, just like people do? Here are just a few of the ways they help out every day:

1 Service dogs are animals that assist people who are blind, deaf or face other physical challenges. Service dogs train for hundreds, sometimes thousands, of hours to gain the skills to do their jobs.



2 Search and rescue dogs look for people who are missing, relying on their amazing sense of smell.

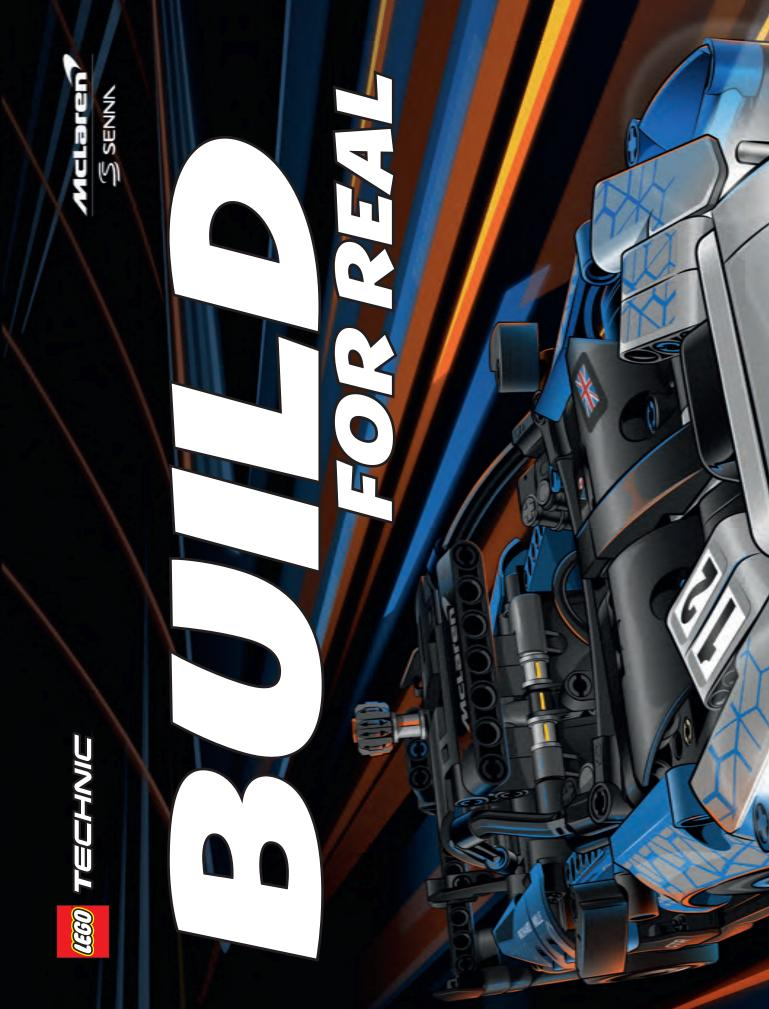



3 Therapy dogs help people recovering from injury or who just need companionship.











AMAZING WEB SKILLS




WHERE DID THIS FOG COME FROM? I CAN'T SEE MY WEBS IN FRONT OF MY FACE.

SPID3R #1

0

SPIDER-MAN SEARCHES THE CITY FOR POCTOR OCTOPUS IN HIS MONSTER TRUCK.







Check out more LEGO* Marvel action in the #Marvel group in the LEGO Life app!





How much do you know about LEGO° bricks? Here are some facts and figures you can use to surprise your friends: A column of

40 billion

LEGO bricks would reach the moon.

The word "LEGO"
comes from the first two
letters of the Danish words
"leg" and "godt",
which mean
"play well".

The LEGO
Group motto is
"Only the
best is good
enough."

The number of LEGO bricks sold each year could wrap around the Earth five times.

The first
LEGO Space
minifigures rocketed
into view in 1973.
Today, they would be
43 years old.

What do you have if you have 12 green bricks in one hand and 14 yellow bricks in the other hand?

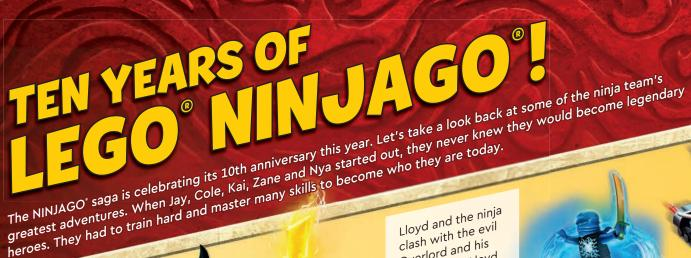
Really big hands!

Why don't LEGO minifigures smell?

Because they don't have noses.

Why did the hippo paint himself different colors?

So he could hide in the LEGO bricks!



greatest adventures. When Jay, Cole, Kai, Zane and Nya started out, they never knew heroes. They had to train hard and master many skills to become who they are today.

Master Wu recruits Jay, Cole, Kai and Zane to form a new ninja team.

> Lloyd Garmadon becomes the powerful Green Ninja.

Overlord and his Stone Army. Lloyd becomes the Golden Ninja, defeats the Overlord, and turns Garmadon good.

The ninja learn a new fighting style, Airjitzu.

2011

The ninja follow Garmadon into the past to stop him from using his Mega

The ninja master the art of Spinjitzu and defeat Lord Garmadon and his Skulkin legion.

An attack on NINJAGO City by the snake-like Serpentine tribes and the monstrous Great Devourer is stopped by the ninja.

Weapon to change history.



The ninja defeat a plot by Master Chen to use a Tournament of Elements to steal their powers and those of the other Elemental Masters.

2015

Lloyd is possessed by Morro, a former student of Master Wu's. The ninja must battle him and his sinister master, the Preeminent.

Nya becomes the Water Ninja.



COOL CREATIONS



Do you have an awesome build you would like to share with other builders?

SEND US YOUR PHOTO!

- **1.** Take a photo of your build. You might see it on this page in a future issue.
- **2.** Ask a parent or guardian to go to **LEGO.com/magazine**.
- **3.** There they can download and complete the Submission Form, then email it along with your photo. See the Submission Form for the email address.





LOOK AT ALL THE
AMAZING COOL CREATIONS
THAT HAVE BEEN SUBMITTED
BY AWESOME BUILDERS
JUST LIKE YOU. THANKS
TO EVERYONE WHO SENT
IN PHOTOS OF THEIR
BUILDS!







































Photo Tips!

Here are some tips on how you can take awesome photos of your models



Check out the
"Take Photos Like a Pro!"
video on the
LEGO' Life app!



TIP 1: Composition

Objects in your picture can be in the foreground, middle ground or background. Where they stand determines what the viewer pays attention to first.



TIP 2: Lighting

You can use regular lamps or flash lights. Keeping lights further away from your camera will help the model look 3-dimensional in the picture.



TIP 3: Background

A good background tells the viewer where your picture takes place, and helps give it a story. Make your own backgrounds by drawing or painting on paper or cardboard or building something with LEGO bricks.

BUILD AND REBUILD

WITH TRANSPARENT BRICKS!

Check out these amazing models and tips on using transparent bricks in your own LEGO° creations.

BUILD A DUCK

Here's a cute little duck you can build using pieces from your LEGO collection. Don't worry about matching the colors. You can use any colors you like.














GOLDFISH

This goldfish takes her swimming seriously as she travels through the fish tank. She's in training for the Fish Olympics!

Building the goldfish out of transparent bricks helps it "glitter" in the light, just like a real fish, and stand out from your other models.



UNICORN

Unicorns are one of the most popular mythical animals. Did you know that, according to legend, unicorns can tell if someone is telling the truth? Well, this is an awesome model, and that's the truth!

Using a transparent brick for part of the unicorn's horn lends the model a little sparkle.



Why do ducks fly south for the winter?

Because it's too far to waddle.



WIZARD

choose.

We're not sure if this wizard can really cast spells, but the model is pretty magical. Still, if your bricks start mysteriously disappearing, you know who to talk to.

The transparent pieces in the Wizard model could be valuable gems, enchanted crystals or whatever you

What's big, and furry and makes a whole lot of noise?

A lion with a drum set!





LION

He's the "King of the Jungle", but lions don't actually live in jungles. They live on savannahs, grasslands and in open woodlands, except for this one ... he lives on your desk.



The lion's transparent mane looks awesome when you shine a torch light through it, as if he is standing in the setting sun.



There's an old legend that a duck's quack doesn't echo. They say that's not true, but we don't know for sure. We haven't been able to get this duck to quack to test it out.

> Transparent feet let this duck see where it's walking. They also give the illusion of the duck being in the crystal clear water.





What kind of creature model would you make? Draw it here, then go build!







Create Your Own Art

Grab some markers or colored pencils. You can fill in this color-by-number mosaic to reveal the secret animal in the picture. Can you guess what it will be?



1 = Light blue

3 = Pink

5 = Yellow OR your choice

2 = Black

4 = Light green

6 = Orange OR your choice

1 1 1 1 1 1 1 1 1 1 1 1 1 1 1 1 1 1 1 1 1 1 1 1 1 1 1 1 1 1 1 1 1 1 1 1 1 1 1 1 1 1 1 1 1 1 1 1 1 1 1 1 1 1 1 1 1 1 1 1 1 1 1 1 1 1 1 1 1 1 1 1 1 1 1 1 1 1 1 1 1 1 1 1 1 1 1 1 1 1 1 1 1 1 1 1 1 1 1 1 1 1 1 1 1 1 1	Z - Diack			4 - Light green						o - Grange Ok your enoice														
1 1 2 3 2 1 1 1 1 1 1 1 1 1 1 1 1 1 1 1 1 1 1 1 1 1 1 1 1 1 1 1 1 1 1 1 1 1 1 1 1 1 1 1 1 1 1 1 1 1 1 1 1 1 1 1 1 1 1 1 1 1 1 1 1 1 1 1 1 1 1 1 1 1 1 1 1 1 1 1 1 1 1 1 1 1 1 1 1 1 1 1 1 1 1 1 1 1 1 1 1 1 1 1 1 1 1	1	1	1	1	1	1	1	1	1	1	1	1	1	1	1	1	1	1	1	1	1	1	1	1
1 1 2 3 3 2 1 1 1 1 1 1 1 1 1 1 1 1 1 1 1 1 1 1 1 1 1 1 1 1 1 1 1 1 1 1 1 1 1 1 1 1 1 1 1 1 1 1 1 1 1 1 1 1 2 3 3 3 2 2 2 2 2 2 2 2 1 1 1 1 2 3 6 6 6 6 6 5 5 5 6 6 6 6 6 6 6 6 6 6 6 6 6 6 6 6 6 6 6 6 6 7 7 7 1 1 1	1	1	2	2	1	1	1	1	1	1	1	1	1	1	1	1	1	1	1	1	2	2	1	1
1 1 2 3 3 3 2 2 2 2 2 2 2 2 2 2 2 2 2 2 2 2 2 2 2 2 2 2 2 2 2 2 2 2 2 2 2 2 2 2 2 2 2 2 2 2 2 2 1 1 1 1 2 3 6 6 6 6 6 6 6 6 6 6 6 6 6 6 6 6 6 6 6 6 6 6 6 6 6 6 6 6 6 6 6 6 6 6 7 7 7 7 7 7 7 7 7 7 7 7 7 7 7 7 7 7 7	1	1	2	3	2	1	1	1	1	1	1	1	1	1	1	1	1	1	1	2	3	2	1	1
1 2 3 6 6 6 6 6 6 5 5 5 5 6 6 6 6 7 1 1 1 1 2 1 2 6 6 6 6 6 6 6 6 6 6 6 6 6 6 6 6 6 6 6 6 6 6 6 6 6 6 6 6 6 6 6 6 6 6 6 6 6 6 6 6 6 6 6 6 6 6 6 6 6 6 6 6 6 6 6 6 6 6 6 6 6 6 6 6 6 6 7 7 7 7 7 7 7 7 7 7 7 7 7 7 7 7	1	1	2	3	3	2	1	1	1	1	1	1	1	1	1	1	1	1	2	3	3	2	1	1
1 2 1 2 6 6 6 6 6 6 6 6 6 6 6 6 6 6 6 6 6 6 6 6 6 6 6 6 6 6 6 6 6 6 6 6 6 6 6 6 6 6 6 6 6 6 6 6 6 6 6 6 6 6 6 6 6 6 6 6 6 6 6 6 6 6 6 6 6 6 6 7 7 7 7 7 7 7 7 7 7 7 7 7 7 7 7 7 7 7 7 7 7 7 7 7 7 7 7 7 7 7 7 7 7 7 7	1	1	2	3	3	3	2	2	2	2	2	2	2	2	2	2	2	2	3	3	3	2	1	1
1 1 2 6 5 2 2 2 2 5 6 6 5 2 2 2 1 1 1 1 2 6 5 2 2 2 2 2 2 2 2 2 2 2 1 1 1 1 2 6 2 5 5 2 4 4 2 6 6 2 4 4 4 2 6 6 2 4 4 4 2 6 6 2 5 5 2 1 1 1 1 2 6 6 2 5 5 5 5 5 5 5 5 5 5 5 5 5 5 5 5 5 5 5 5 5 5 5 5 5 5 5 5 5	1	1	2	3	6	6	6	6	6	6	5	. 5	5	5	6	6	6	6	6	6	3	2	1	1
1 1 2 2 5 5 2 4 4 4 2 6 6 2 4 4 4 2 6 6 2 4 4 2 5 5 2 2 1 1 1 1 2 6 2 5 5 5 2 4 4 2 6 6 2 4 4 4 2 5 5 5 2 1 1 1 1 2 6 6 2 5 5 5 5 5 5 2 6 6 2 6 6 2 1 1 1 1 1 2 6 6 6 2 5 5 5 6 5 5 5 5 5 2 6 6 6 2 1 1 1 1 1 2 6 6 2 6 6 5 5 2 2 5 5	1	2	1	2	6	6	6	6	6	6	6	5	5	6	6	6	6	6	6	6	2	1	2	1
1 1 2 6 2 5 5 2 4 4 2 6 6 2 4 4 2 6 6 2 4 4 2 6 6 2 5 5 2 1 1 1 1 2 6 6 2 5 5 5 5 5 5 6 5 5 5 5 6 6 2 6 6 2 1 1 1 1 2 6 6 6 2 5 5 5 6 5 5 5 5 6 6 5 5 5 5 6 6 5 5 6 5 5 5 5 2 2 2 2 2 2 2 2 2 2 2 2 2 2 2 2 2 2 2	1	1	2	6	5	2	2	2	2	2	5	6	6	5	2	2	2	2	2	5	6	2	1	1
1 1 2 6 6 2 5 5 5 2 5 5 5 5 2 6 6 6 6 2 1 1 1 1 1 2 6 6 6 2 5 5 5 5 5 5 5 2 6 6 6 2 1 1 1 1 2 6 6 6 2 5 5 5 6 5 5 5 5 2 6 6 6 2 1 1 1 1 2 6 6 6 2 6 6 5 3 3 3 5 6 6 2 2 2 2 2 2 2 2 2 2 2 2 2 2 2 2 2 2 2 2 2 2 2 2 2 2 2 2 2 2 2 2 2 2 </td <td>1</td> <td>1</td> <td>2</td> <td>2</td> <td>5</td> <td>5</td> <td>2</td> <td>4</td> <td>- 4</td> <td>4</td> <td>2</td> <td>6</td> <td>6</td> <td>2</td> <td>4</td> <td>4</td> <td>4</td> <td>2</td> <td>5</td> <td>5</td> <td>2</td> <td>2</td> <td>1</td> <td>1</td>	1	1	2	2	5	5	2	4	- 4	4	2	6	6	2	4	4	4	2	5	5	2	2	1	1
1 1 2 6 6 6 2 5 5 5 6 5 5 6 5 5 6 5 5 6 5 5 6 5 5 6 5 5 5 5 6 6 6 6 6 6 2 1 1 1 1 2 6 6 6 6 2 6 6 5 3 3 3 2 2 2 2 2 2 2 2 2 2 2 2 2 2 2 2 2 2 2 2 2 2 2 2 2 2 2 2 2 2 2 2 2 2 2 2 2 2 2 2 2 2 2 2 2 2 2 2 2 2 2 2 2 2 2 2 2 2 2 2 2 2 2 2 2	1	1	2	6	2	5	5	2	4	4	2	6	6	2	4	4	2	5	5	2	6	2	1	1
2 2 2 2 2 2 2 2 2 2 3 3 3 3 3 2 2 2 2 2 2 2 2 2 2 2 2 2 2 2 2 2 2 2 2 2 2 2 2 2 2 2 2 2 2 2 2 2 2 2 2 2 2 2 2 2 2 2 2 2 2 2 2 2 2 2 2 2 2 2 2 2 2 2 2 2 2 2 2 2 2 2 2 2 2 2 2 2 2 2 2 2 2 2 2 2 2 2 2 2 2 2 2 2 2 2 2 2 2 2 2 2 2 2 2 2 2 2 2	1	1	2	6	6	2	5	5	5		2	5	5	2		5	5	5	2	6	6	2	1	1
1 1 2 6 6 6 6 6 6 6 5 3 3 5 6 6 2 6 6 2 1 1 1 1 1 2 6 6 2 6 6 5 5 2 2 5 5 6 6 2 6 6 2 1 1 1 1 1 1 2 2 6 6 6 6 2 5 5 2 6 6 6 2 1 1 1 1 1 1 2 2 2 2 2 2 2 2 2 2 2 2 2 2 2 2 2 2 2 2 2 2 2 2 2 2 2 2 2 2 2 2 2 2 2 2 2 2 2 2 2 2 2 2 2 2 2 </td <td>1</td> <td>1</td> <td>2</td> <td>6</td> <td>6</td> <td>6</td> <td>2</td> <td>5</td> <td>5</td> <td>5</td> <td>6</td> <td>5</td> <td>5</td> <td>6</td> <td>5</td> <td>5</td> <td>5</td> <td>2</td> <td>6</td> <td>6</td> <td>6</td> <td>2</td> <td>1</td> <td>1</td>	1	1	2	6	6	6	2	5	5	5	6	5	5	6	5	5	5	2	6	6	6	2	1	1
1 1 1 2 6 6 2 6 6 5 5 2 2 5 5 6 6 2 6 6 2 1 1 1 1 1 1 1 2 2 6 6 6 2 5 5 2 6 6 6 6 2 1 1 1 1 1 1 1 2 2 2 2 2 2 2 2 2 2 2 2 2 2 2 2 2 2 2 2 2 2 2 2 2 2 2 2 2 2 2 2 2 2 2 2 2 2 2 2 2 2 2 2 2 2 2 2 2 2 2 2 2 2 2 2 2 2 2 2 2 2 2 2 2 2 2 2 2 2 2 2 2 2 2 2 2 2 2 2 2 2 2 2 2 <td>2</td> <td>3</td> <td>3</td> <td>3</td> <td>3</td> <td>2</td>	2	2	2	2	2	2	2	2	2	2	3	3	3	3	2	2	2	2	2	2	2	2	2	2
1 1 1 1 2 2 6 6 6 6 2 5 5 2 6 6 6 6 2 2 1 1 1 1 1 1 1 2 2 2 2 2 2 2 2 2 2 2 2 2 2 2 2 2 2 2 2 2 2 2 2 2 2 2 2 2 2 2 2 2 2 2 2 2 2 2 2 2 2 2 2 2 2 2 2 2 2 2 2 2 2 2 2 2 2 2 2 2 2 2 2 2 2 2 2 2 2 2 2 2 2 2 2 2 2 2 2 2 2 2 2 2 2 2 2 2 2 2 2 2 2 2 2 2 2 2 2 2 2 2 2 2 2 2 2 2 <td>1</td> <td>1</td> <td>2</td> <td>6</td> <td>6</td> <td>6</td> <td>6</td> <td>2</td> <td>6</td> <td>6</td> <td>5</td> <td>3</td> <td>3</td> <td>5</td> <td>6</td> <td>6</td> <td>2</td> <td>6</td> <td>6</td> <td>6</td> <td>6</td> <td>2</td> <td>1</td> <td>1</td>	1	1	2	6	6	6	6	2	6	6	5	3	3	5	6	6	2	6	6	6	6	2	1	1
1 1 1 2 2 2 2 2 2 2 2 2 2 2 2 2 2 2 2 1 1 1 1	1	1	1	2	6	6	2	6	6	5	5	2	2	5	5	6	6	2	6	6	2	1	1	1
	1	1	1	1	2	2	6	6	6	6	2	5	5	2	6	6	6	6	2	2	1	1	1	1
1 1 1 2 1 1 1 1 1 1 1 1 1 1 1 1 1 1 1 1	1	1	1	1	2	2	2	2	2	2	2	2	2	2	2	2	2	2	2	2	1	1	1	1
	1	1	1	2	1	1	1	1	1	1	1	1	1	1	1	1	1	1	1	1	2	1	1	1

Make Your Own Patterns

A pattern is a design in which lines, shapes, forms or colors are repeated. You see them everywhere, from cups to pillowcases to bedsheets, and more. Create your own pattern using plain paper or graph paper and colored pencils. Here are some examples to help you get started.



Patterns can start from small, simple line designs. You can use straight lines, curved lines or angled lines.



Feel free to mix up different designs until you get one you really like.



Trace your design onto plain paper or graph paper multiple times until you have filled up the page. Color in your pattern.

A ROAD TRIP WITH YOUR FRIENDS!



DID YOU KNOW?



Wind power is clean and renewable and is used to generate electricity around the world.



The largest wind turbine is in Hawaii, USA. Its blades are 121 meters long!



SOLUTIONS

LEGO° Super Mario™: Pages 6-7



LEGO Minifigures: Page 13

1. H 4. C 7. J 10. B 2. 1 5. E 8. A 11. F 3. G 6. L 9. K 12. D



LEGO DOTS: Pages 24-25 Being your friend is the best thing ever! You are more fun than anyone I know, including bubble wrap!





LEGO Minecraft[™]: LEGO City:



Pages 10-11



LEGO Friends: Pages 26-27

PO Box 1138 Enfield, CT 06082 Presorted Standard
U.S. Postage
PAID
LEGO Direct

Next issue of LEGO Life Magazine out in March!

DOWN AT THE WATERHOLE



