











JUST FOR YOU

Check out all the excitement in this issue! You will also see Max holding up his flag where pages have been created just for you. Look for him throughout the magazine!


PUZZLED?

Look for these icons on activity pages. They will tell you if the activity is easy, hard, or somewhere in between. Try them all and see how you do! If you get stuck, the answers can be found on page 27.











New comics **Pages 4 & 8**





Amazing challenges





Get inspired Pages 12, 24, 26



And much, much more!



Ask a parent or guardian to download it today for FREE from one of the app stores and sign in with your LEGO® Account.

registered in the U.S. and other countries and regions. App Store is a service mark of Apple Inc. Google Play and the Google Play logo are trademarks of Google LLC.











TELL US WHAT YOU THINK OF THIS MAGAZINE!

Ask a parent or guardian to scan this code or visit LEGO.com/LIFESURVEY to take the survey right away!





LEGO° Life Magazine

For information about LEGO® Life visit LEGO.com/life

For questions about your membership visit LEGO.com/service



LEGO Life Magazine

PO Box 3384 Slough SL1 0BJ 00800 5346 5555



LEGO Life Australia

PO Box 856 North Ryde BC, NSW, 1670 Freecall 1800 823757



LEGO, the LEGO logo, DREAMZZ, the FRIENDS logo, the MINIFIGURES logo, NINJAGO, the Minifigure and the Brick and Knob configurations are trademarks of the LEGO Group. ©2023 The LEGO Group.



LEGO Life New Zealand

B:Hive, Smales Farm Level 4 72 Taharoto Rd Takapuna Auckland 0622 New Zealand



















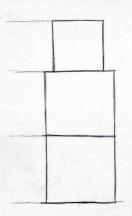




LEARN HOW TO DRAW MAX!

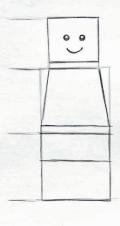


Grab a pencil and a piece of paper and follow these instructions. A rubber will come in handy, too.



STEP 1


Draw three squares. Use a pencil that can be easily erased with a rubber. The squares are there to help you with the drawing.



STEP 2

Add more lines to create the shape of Max. Don't forget to add the eyes and a smile!

Tip: You can use a different colour pencil now.



STEP 3

Round Max's head, add arms and other details. When done, you can erase the lines from Step 1. Finish off by adding a cool haircut and colour Max in!







HUNT FOR THE DREAM CREATURES



Mateo and his sister Izzie can travel through the lands of dreams. They try to catch the dream creatures and stop the Nightmare King from invading the waking world. They have found many wonderful beings... But some went missing!











HELP IZZIE AND MATEO FIND THE DREAM CREATURES

Z-Blob, Zian and Señor Tortuga are hiding inside the LEGO^{*} Life Magazine. Read the magazine and find where they are.



Continue the hunt in the LEGO® DREAMZzz® group in the LEGO Life app.

Need Help? Answers can be found on page 27.



Z-BLOB

Mateo's sidekick. He can travel to the waking world.

ZIAN

Very loyal to his friends. Part cat, part owl.

SEÑOR TORTUGA

Living, breathing (and carrot-loving) food truck/pawn shop.

SECRETS OF THE CORAL REEF







GUESS WHERE THE FRIENDS WANT TO GO

LEGO Friends

The community centre and kitchen are so big that deciding on your favourite spot can be tricky! Read what each friend is saying and match them with their room.

GARDEN

Need help? Find the answers on page 27.



"I love to sing and play instruments! Perhaps I will create a brand new song?"



ZAC

"Being outside is the best! I can take care of the plants in the greenhouse."

LIANN

"Painting is always fun! I have an idea for a comic book. The story will be amazing!"

LEO

"What to cook? I have so many ideas! I'll make everything delicious."

OLLY

"I'll record a video and interview all my friends. They'll be the stars of my show!"

NOVA

"Time for some rest! I'll play some video games and take care of my dog Pickle."



RECORDI

Not all minifigures are part of the set.



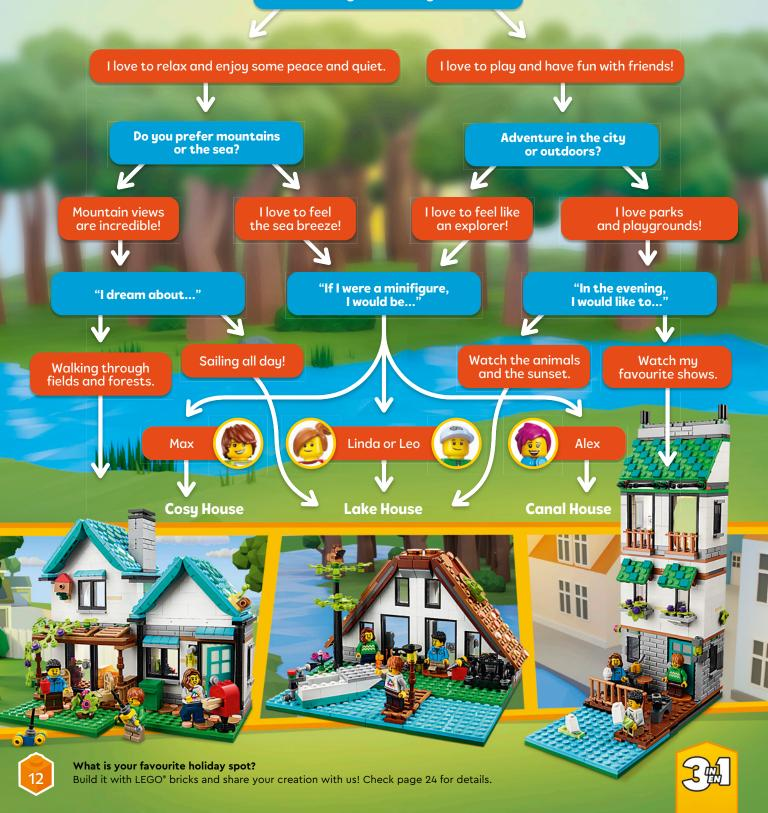
FIND YOUR PERFECT HOLIDAY SPOT

Imagine your perfect holiday. What would it look like? Would you spend your days enjoying exciting games with friends? Or wandering and watching animals in the wild? Take the quiz and find the best place for you.





What do you love to do on your holidays?













INKITTY FAIRY'S GARDEN Join Gabby on her amazing adventures! GABBY, KITTY FAIRY AND PANDY PAWS NEED YOUR HELP Look for the apples and butterflies hidden in the picture.





A SECRET MESSAGE **CAPTAIN AMERICA**







Captain America received a letter. But look, some words are missing! Help him unlock them. Use the symbols below to solve the riddle.





































































MEET THE LEADER

Captain America's real name is Steve Rogers. He is one of the world's mightiest heroes. The Captain carries a one-of-a-kind vibranium shield that can defend him from almost any attack



HAPPY BIRTHDAY, CAPTAIN!

We are throwing a party for you. Crack the code to see the guest list.







































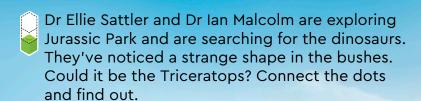




DISCOVER THE DINO!









THAT'S ONE BIG PILE OF POO!

• 25

Triceratops were huge! They could be up to 8.9 metres long, and weigh almost 10 tonnes.



39 40

> WHAT AN AMAZING TOOTH!

> > Thanks to the large teeth, the animals fed on cycads, palms and other tough plants.

Scientists initially mistook the first Triceratops fossils they found for the horns of a huge bison.





© Universal City Studios LLC and Amblin Entertainment, Inc. All Rights Reserved.



MEET DOBBY™

Dobby[™] is a brave and loyal friend of Harry Potter[™]. As a House-Elf, Dobby has his own type of very special magic. He and Harry had many adventures together. Trouble is never far when Dobby is near!







A master of disappearing

Pop! With a loud bang, Dobby can appear and disappear wherever he wants.



The free House-Elf

Thanks to Harry, Dobby became a free elf. He was later hired by Dumbledore™ and worked at Hogwarts[™].



A GIFT **FOR DOBBY**

Dobby saved

He did it many times! But sometimes he got Harry into trouble. Like

when he destroyed Harry's aunt's pudding

with House-Elf magic.

Harry

Make a special sock for Dobby. Decorate it with your favourite colours and patterns.

COLOUR A SPECIAL SOCK FOR DOBBY!



Screaming sock

It starts to shout when it's dirty.

Flying sock

As soon as you put it on, you start to levitate!





minifigures **LET'S GET TOGETHER!** The LEGO® | Disney Minifigures are having a big gathering. But Pocahontas, Robin Hood and Baymax still haven't arrived. Each of them has a long way to go before joining the party. Can you help them find the correct paths? I'LL BE RIGHT WITH YOU AND HAVE SOME IT DOESN'T LOOK LIKE SHERWOOD, BUT I LOLLIPOPS! I SHOULD TAKE MY CANOE! CAN ALWAYS FIND THE RIGHT PATH. START WE'RE LIKE A BIG FAMILY! I CAN'T WAIT FOR THE PARTY TO START! **Need Help?** Answers can be found on page 27. ©Disney/Pixar







Do you have an AWESOME BUILD you would like to share with other builders?

SEND US YOUR PHOTO!

- 1 Have a photo taken of you with your build. You might see it on this page in a future issue.
- 2 Ask a parent or guardian to go to LEGO.com/cool-creations.
- 3 There they can download and complete the Submission Form, then email it along with your photo. See the Submission Form for the email address.
- 4 Remember that you can send us a story about your model too. Tell us how you built it, what's going on in the scene, or whatever you like. Max also loves getting your letters!



THANKS TO EVERYONE WHO SENT IN THEIR CREATIONS, INCLUDING REYANSH, HANNAH, WILLIAM, EVIE, LUIS, MALTE AND YOUCHIN.

EVERY BUILD YOU SENT MADE US SAY "WOW!".

































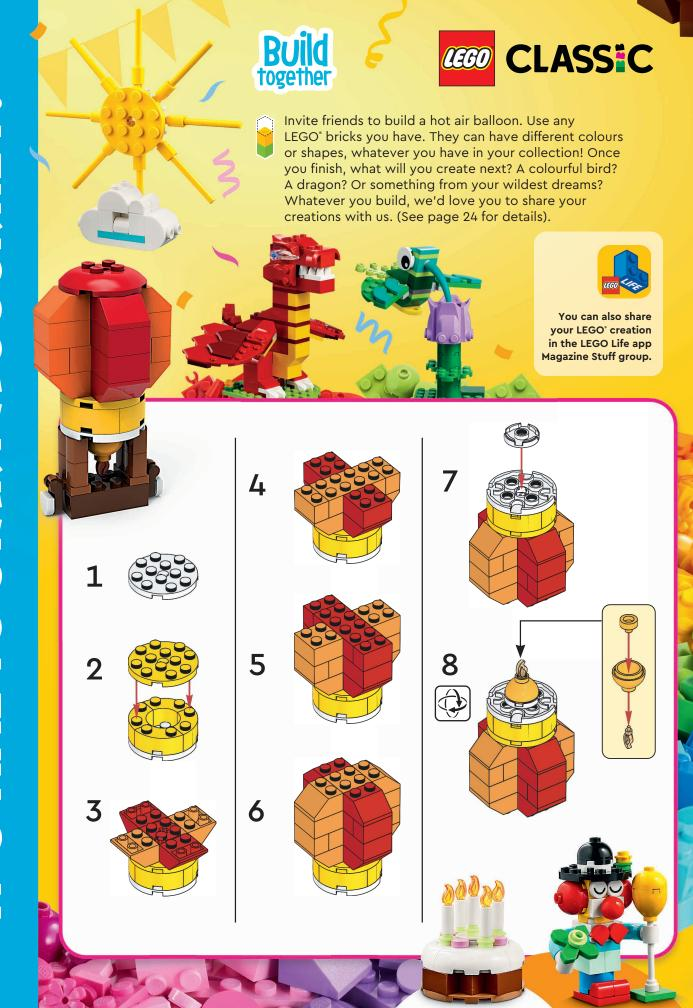


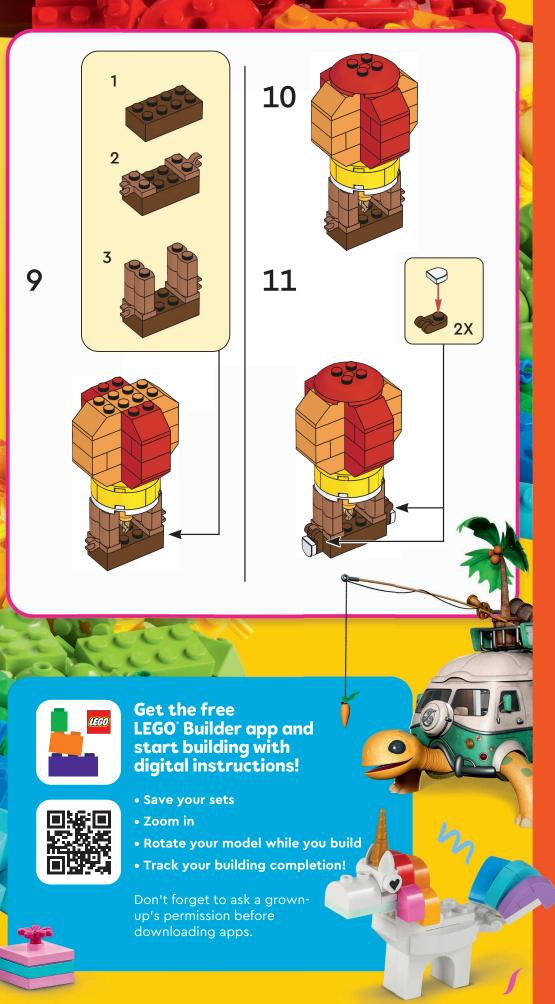






IT'S TIME TO START A JOURNEY!





ANSWERS

LEGO° DREAMZzz™. p. 8:



LEGO City, p. 9: Hammerhead sharks: 7 Stingrays: 6



LEGO Friends, p. 11: PAISLEY – 5, ZAC – 1, LIANN – 2, LEO – 6, OLLY – 4, NOVA – 3

LEGO Minecraft°, p. 17:



LEGO Gabby's Dollhouse, p. 18:



LEGO Marvel Super Heroes, p. 19: HULK, THOR, SPIDER-MAN

LEGO | Disney 100, p. 21:



LEGO Minifigures, p. 23:



If undeliverable return to:

LEGO° Life Australia Locked Bag 70 Silverwater, NSW 2128

PRINT POST 100002363 POSTAGE PAID AUSTRALIA

Next issue of the LEGO' Life Magazine out in November!

