

POSTERS

ACTIVITIES

COMICS

COOL CREATIONS

WELCOME TO ISSUE 2!



TO-DO LIST:

Welcome to the LEGO° Life Magazine where creativity is blooming! Just keep turning the pages to discover many activities. Where will you go first?

> HI, I'M VALENTINA! LET'S EXPLORE THE MAGAZINE TOGETHER, JOIN ME AND MAX IN THE WORLD OF FUN! INVITE YOUR FRIENDS TOO!







READ THE LATEST MAX



ROSES DAFFODILS

> DID YOU KNOW THAT WORMS ARE OLDER THAN DINOS?

















LEGO° Life Magazine

For information about LEGO* Life visit **LEGO.com/life**For questions about your membership visit **LEGO.com/service**or call **1–877–518–5346**



PO Box 1138 Enfield, CT 06082



PO Box 600 Markham, ON L3R 8G8



(US/CA)

LEGO, the LEGO logo, the Minifigure, DREAMZzz, the DREAMZzz logo, the FRIENDS logo, NINJAGO, the NINJAGO logo and the Brick and Knob configurations are trademarks and/or copyrights of the LEGO Group. @2024 The LEGO Group. All rights reserved.

ARE YOU PUZZLED?

Activity pages are marked with bricks that tell you if the activity is easy, tricky, or somewhere in-between. Try them all and see how you do! Need help? Answers are on page 27.



LEVEL 1 Easy




LEVEL 2 In-between



LEVEL 3 Hard

















ENCHANTED MARKETPLACE





A lot is happening at the fairytale market! Tiana wants to trade the food from her restaurant for Ariel's map. Cinderella, who makes dresses, would like to stay at Aurora's Bed & Breakfast.



CONNECT THE SHOPS

The roads have been magically mixed up! Pick your favorite shop and follow the path to connect it with the other places.



Ariel's Treasure Shop



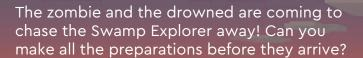


Tiana's Restaurant



FROG SHELTER








IN AND OUT


Three frogs have been playing hideand-seek around the house – can you find them all?



The Frog House roof needs fixing. Pick the right one to complete the building.

Do you need some help? Check page 27 for the answers.









UNDERWATER ADVENTURES





Look for hidden treasure with Dorrie and LEGO® Mario™. Be careful, Blooper and Cheep Cheep will be getting in your way as you get closer!



DIVE WITH LEGO® MARIO™!

Follow the pattern to reach the chest. You can move up, down or sideways.

Need Help? Turn to page 27.



























































































































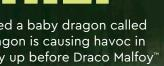




LEGO* Mario™ is not included in this set.

DRAGON'S MISCHIEF

Hagrid™ has secretly raised a baby dragon called Norbert and now the dragon is causing havoc in his hut! Can you help tidy up before Draco Malfoy™ finds out?





WIZARDING WORLD and all are © & ™ Warner Bros. Ente



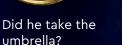


WE BETTER CLEAN UP QUICKLY AND HIDE HIM!











Did he open the window?



HELPING HAGRID™

Norbert made a mess in the hut above. But did he do all of the things from the pictures in the circles? Use vif the pictures match and 🗙 if they don't.

Need Help? Find the solutions on page 27.



over?

Did he knock the mug onto the floor?

Did he knock the chair



Did he tilt the picture?



Did he flip the bowl?





RACING NUMBERS



REGO TECHNIC

Take control of the LEGO® Technic™ NEOM McLaren Formula E Race Car. Use its two pull-back engines and steer your way to the finish line!



COUNT

- 1. Go to Start to begin the race. Follow the arrows.
- 2. Do the calculations along the way and write the results in the blank spaces. The correct answers will point you to the right racing lane.
- 3. Solve all riddles and complete the lap!

Need Help? Find the answers on page 27.



START >>>

FINISH ««

The minimum weight of the car (including the driver) is set at

1800 + 80 = lb

1780[°] **>>>**

1880

Formula E cars yet. Its top speed is 150 + 50 =

miles per hour.



200

It can accelerate from 0 to 60 mph in less than

10 - 7 =

seconds.

~~



NEOM

*M*cLaren FORMULA E TEAM

THE RING CHASERS



I KIK K



Shadow the Hedgehog is on the run from Dr. Eggman's lab! He needs to race RhinoBot to collect golden rings. Who will gather more rings: Shadow to escape or RhinoBot to seal the portal?



HOW TO PLAY:

This is a game for two players. Prepare:



36 LEGO® bricks (2×2 or smaller). Put one brick on each space with a ring.



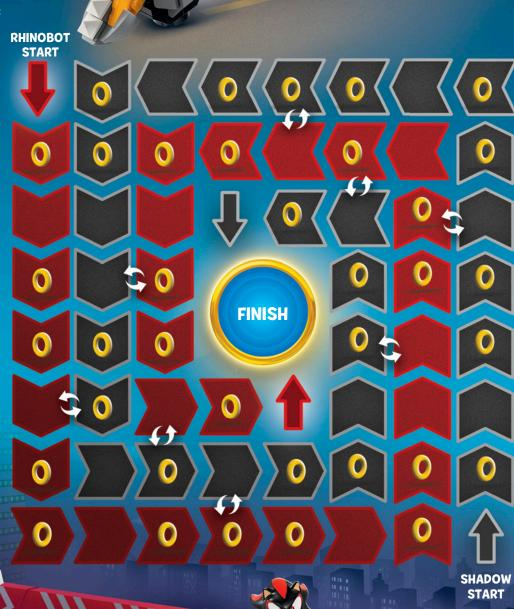
One LEGO brick to use as a dice:

- o Studs up 1 space
- o Studs down 2 spaces
- o Sideways 3 spaces



Two LEGO bricks, minifigures or minidolls, one for each player, to use as playing pieces.

- Younger player picks Shadow or RhinoBot and starts.
 Shadow follows the black path, RhinoBot the red one.
- Roll the LEGO brick and move, then take turns.
- Collect the bricks from the spaces you land on. If you land on you can swap paths to collect more bricks.
- The player who collects more bricks at the finish wins!













START YOUR TOWN



Every city starts with one building. You can use LEGO® bricks of any shape or color to build the first house. Why stop there? Keep going and create your own town!



Dear Grown-Ups!

Help by taking a photo of the build and submitting it to Cool Creations. Go to page 20 to find out more.

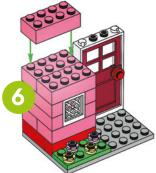


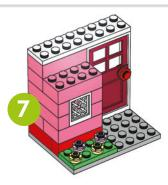

























- Zoom in and rotate your model while you build
- Save your sets
- Track your building completion!

Don't forget to ask a grown-up's permission before downloading apps.



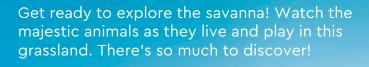




SAFARI TIME!







2. GIRAFFE

1. LION

3. FLAMINGO



BECOME A WILDLIFE EXPERT

Can you guess the animal? Read the cool fact and match it to the right creature. Then, place the correct number right below the description.

Need help? Find answers on page 27.



This animal is called "The King of Animals" and has a fierce roar! You can hear it from up to 5 miles (8 km) away.

It's the world's tallest land animal. An adult male can grow to around 18 feet (5.5 m).

4. GAZELLE

animals get their bright color from the food they eat!

These feathered

COOL CREATIONS

Do you have an AWESOME BUILD you would like to share with other builders?

SEND US YOUR PHOTO!

- Have a photo taken of you with your build. You might see it on this page in a future issue.
- Ask a parent or guardian to go to LEGO.com/magazine to send in your photo.
- Max and Valentina love getting your letters! You can send us a story about your model, how you built it, what's going on in the scene, or whatever you like!

WHAT DO YOU
LIKE TO BUILD AND WHY?
TELL US IN YOUR LETTERS.
WE WANT TO KNOW! AND DON'T
FORGET TO SEND US PICTURES
OF YOUR FANTASTIC CREATIONS.
WE LOVE SEEING THEM!





































Rebuild the world











LOVE THE WAY YOU BUILD

Hi, I'm Allyson Gail, a dog-loving, music-making, autistic LEGO® creator. Let me show you my unique LEGO builds to hopefully inspire you to build how YOU want.



I find inspiration in surprising places

I love recreating what's around me. For example, my fridge is not a normal fridge... it's filled with food that I recreated from LEGO® bricks!



I add faces to tell unexpected stories

Sometimes I think about my food builds as characters, so I add faces to make them come to life... like this avocado monster!

What food build could you turn into a character?



I find new ways to use my LEGO® bricks


I love thinking of ways to use fun parts for things they're NOT supposed to be. The olives on this pizza build are actually LEGO® tires!

How could you use your favorite LEGO piece in a new way?



I like making mistakes and experimenting

The more mistakes I make, the better I build, because it makes me think of different solutions. And if I get stuck, I take a little break to let my brain reset.



legi)

I think we should all build how we want

My top tip to all builders is: don't build what other people want, love the way you think and create whatever YOU want!

What would you love to build next?



Discover more of Allyson's creations!

LEGO.com/
allyson-builds







THE FRIENDSHIP GAME

Join in the fun with friends! Race around Olly's and Paisley's homes and end the game in their treehouse. Don't forget to complete the tasks on your way. Are you ready? Gather your friends and let's go!



HOW TO PLAY



Each player picks a LEGO® brick, a minifigure or a mini-doll figure and places it on the START space, as a playing piece.

Use a LEGO brick as a dice, throw it to move:



Studs up - 1 space



Studs down - 2 spaces

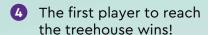


Sideways
- 3 spaces


Need help with some tasks? Find the answers on page 27.



- 2 Throw the brick, move, and follow the instructions.
- 3 The player on the left goes next.











OLLY AND PAISLEY'S TREEHOUSE PLAN!

MOVE 2

SPACES







ANSWERS

LEGO[®] | Disney, p. 6:





LEGO® Super Mario™, p. 9:





200, 3, 1880







LEGO® Life

PO Box 1138 Enfield, CT 06082 Presorted Standard
U.S. Postage
PAID
LEGO Direct

