

New LEGO® Models!

Comic Action!

Activities!

Awesome Posters!

DISCOVER THE WORLD OF LEGO® SUPER MARIO®!



Nothing can stop Mario. He's always prepared for trouble, ready to defeat his enemies and overcome obstacles all along the way. You'll be ready for anything too, after you read these awesome tips for the LEGO^{*} Super Mario[™] Adventures with Mario Starter Course. Take control of a LEGO^{*} Mario[™] figure who reacts to what goes on while playing, and collect digital coins as you challenge each new level.

Build Your First Level

Use the Starter Set to create a level packed with challenges, obstacles and enemies. When you finish playing through it, you can take the level apart and rebuild it.

Take LEGO Mario For a Spin

Put him on the platform and spin him around to collect coins.

What Will It Be?

Put LEGO Mario on the ? block to find out his reward.

Beware of Bowser Jr.

Knock Bowser Jr.
off his platform and
defeat him by jumping
on his back to add to
your coin collection.
Then head for the flag
to finish your level.

Let's-a Go!


Begin in the Start Pipe. You have 60 seconds to finish the level, while collecting as many coins as you can. GO!

Defeat the Goomba

Jump on the Goomba to get coins, but don't take too long - time is running out.

COLOUR YOUR OWN LEGO

MARIO!



LEGO SUPER MARIO TRIVIA

Test your LEGO Super Mario knowledge with this short quiz.

- **1.** What do you collect in the Starter Course?
- 2. How much time do you have to defeat the level?
- **3.** How do you defeat the Goomba?
- **4.** Where do you begin the Starter Course?
- **5.** Where do you end in the Starter Course?

Need help? Answers can be found on page 27.

- 1.
- 2.
- 3.
- 4.
- 5.

TM & © 2020 Nin

WELCOME **TO ISSUE 4!**

It's time for another LEGO® Life Magazine, featuring special puzzle pages, posters and activities handpicked just for you!

We're celebrating the season with plenty of fun in LEGO Life Magazine. Dive into the deep with LEGO City, team up with the Avengers, and meet LEGO® Super Mario™.



What's your favourite part of the season? Unscramble the words below to find out Max's.

LIYAFM NDA


SIENRDF

Need help? Answers can be found on page 27.



MAX COMIC











LOOK!

Look for these icons on activity pages. They will tell you if the activity is easy, hard, or somewhere in between. Try them all and see how you do! If you get stuck, the answers can be found on page 27.



LEVEL 1 Easy



LEVEL 2

Somewhere in-between



LEVEL 3





LEGO® Life Magazine

For information about LEGO® Life visit LEGO.com/life

For questions about your membership visit LEGO.com/service



LEGO Life Magazine

PO Box 3384 Slough SL1 OBJ 00800 5346 5555

LEGO Life Australia

Locked bag 2240 North Ryde BC, NSW, 1670 Freecall 1800 823757

LEGO Life New Zealand

B:Hive, Smales Farm Level / 72 Taharoto Rd Takapuna Auckland 0622 New Zealand



LEGO, the LEGO logo, the Minifigure, the FRIENDS logo, the MINIFIGURES logo and NINJAGO are trademarks of the LEGO Group. @2020 The LEGO Group. All rights reserved.



















SAVE THE VILLAGERS FROM THE PILLAGERS!

There's double trouble at this LEGO* Minecraft™ village! Pillagers are raiding and a Ravager is trampling the crops. Worse, the Pillagers have captured an Iron Golem! It's going to take quick action, your building skills and a little help from a visiting ninja to save the day. Challenge a friend to see who can do the best job of protecting the village.

Build a shield to block Pillager arrows.

Advance 1 space.

Shield build not included in sets.

HOW TO PLAY

- **1.** You will need one dice and LEGO bricks you can use as playing pieces. You will also need some LEGO bricks to build models during the game.
- 2. Roll to see who goes first.
- 3. Follow the instructions on each space.
- **4.** First one to the Finish space is the winner!



And don't forget to upload and share your builds to the #Minecraft™ group on the LEGO Life app.

You find TNT you can use to free the Iron Golem!

Advance 1 space.

Build a wall to protect your village.

Pillagers loot your village.

Go back 1 space.

Draw your own banner.

Advance 1 space.

Creepers!

Go back 1 space.

A Ravager is trampling the garden!



Lose 1 turn.

Kai. Fire Ninja, shows up to help fight off Pillagers.

Roll again.



Your cat scares away

> Advance 1 space.

a Creeper™!



Get ready for the raid! Advance 1 space.

You've freed the Iron Golem and saved the village!

Go back 1 space.

Pillager raid!



ARE YOU A VILLAGER OR A PILLAGER?

Take this quiz and find out!



- post. Advance 1 space.

You got

diamond armour at the trading



- 1. When you see a field of wheat, you:
 - A. Harvest it for your village
 - B. Steal it for yourself
- 2. What do you like to do with Iron Golems?
 - A. Summon them
 - B. Fire crossbows at them
- 3. Your favourite thing to do is:
 - A. Work on the farm
 - B. Raid a farm

- 4. Your least favourite piece of equipment is:
 - A. A crossbow
 - B. A shield
- 5. When the village alarm bell rings, you:
 - A. Get scared
 - B. Charge!

Add up your scores. If you have more A's, you're a Villager. If you have more B's, you're a Pillager.





BE A NINJA FAMILY!

Here are some fun ninja activities you can do with your family and a little imagination. You can even use a stopwatch to time these and see who can do them the fastest.

NINJA TRAINING COURSE

Use paper, tape, pillows and sofa cushions to design a ninja training course in your house. Who can make it from one side of the room to the other the fastest, avoiding all obstacles? Who can walk a straight line balancing a tower of LEGO bricks in one hand?

2 CROSSING THE CAVE

You must use your ninja skills to make it across a volcanic cavern, but watch out! At any moment, lava could erupt from the cave floor! Better be prepared to leap to safety when someone yells, "Lava!"

NINJA CAMOUFLAGE

One member of the family is Master Wu and the rest are ninja. Use your stealth skills to show Master Wu how well you can hide as he tries his best to find you. Can you disappear into the shadows and avoid being spotted?

MIN)AGQ

The ninja have discovered carvings on the cave wall that tell about the legendary weapons that can be used to defeat the Skull Sorcerer. Use the NINJAGO' alphabet to decode the message and discover the secret!

サギメる甘ド ロチ

Need help? Answers can be found on page 27.

る甘土Vで甘入X戸介甘



15 14 20 18 11 19 12 1

> Stop and have lunch on the beach. Walk to the palm trees, turn right, and dig dig dig!"

Figure out the code for us, me hearty!

Α	В	С	D E	E F
1	2	3	4 5	6
G	н	4	J	K
7	8	9	10	11
÷		NI.	_	_
_ <u>L</u>	M	N	0	_P_
12	13	14	15	16
Q	R	S	т	U
17	18	19	20	21
V	W	Х	Υ	Z
20	0.7			
22	23	24	25	26

Need help? Answers can be found on page 27















1. If the Top Gear Rally Car has four tyres, and you take away three, how many do you have?

A) seven tyres

B) no tyres!

C) three tyres

2. Which one is heavier:

A) 1200 kg Rally Car

B) 1200 kg of feathers

C) they are the same

3. To find out what time the race starts, you add 5 to 9 and get 2. That's correct, but why?

A) who cares, we are always racing!

B) because 14:00H is 2 AM

C) because 14:00H is 2 PM



LEGO LIFE STUFF!

HI MEMBERS!

NOTHING MAKES THIS FESTIVE SEASON BRIGHTER THAN BUILDING TOGETHER. WHETHER YOU'RE CREATING A GIFT FOR SOMEONE IN YOUR LIFE OR JUST HAVING FUN, YOU ARE MAKING MEMORIES ALL ALONG THE WAY. I'D LOVE TO SEE WHAT YOU BUILD, WHAT YOU DRAW, AND EVEN YOUR LETTERS. SEND THEM ALONG TO ME AND LET'S ALL HAVE A FESTIVE TIME AND A WONDERFUL NEW YEAR!

NINJA GIFTS ARE THE COOLEST - ONLY PROBLEM IS YOU CAN'T SEE THEM!



LEGO Life Member Submissions

DEAR MAX,

I HAVE A PILE OF LEGO PIECES BUT I DON'T KNOW WHAT TO BUILD. CAN YOU HELP?

-Andrew, age 8

HI ANDREW,

SURE! YOU CAN CHECK OUT WHAT OTHER FANS HAVE BUILT ON THE LEGO LIFE APP FOR IDEAS TO HELP YOU GET INSPIRED. OR JUST LOOK AT THE WORLD AROUND YOU AND SEE WHAT YOU THINK MIGHT MAKE A GOOD MODEL.

TRY BUILDING SOMETHING YOU KNOW WELL, LIKE YOUR HOUSE, SCHOOL OR YOUR PET.

To-Do List!









WHAT YOU

Ask a parent or guardian for their help to visit LEGO.com/LIFESURVEY today!



BUILD and/or DRAW something **AWESOME!**

TAKE A PIC! Send in letters, drawings and photos of your awesome LEGO build or favourite jokes. You might see them on this page in a future issue!

DAY IN THE USA SEND IT TO US! Ask a parent/guardian to download and complete the Submission Form from **LEGO.com/magazine**. Then email it along with your letter, drawing or photo to me, Max.

See the Submission Form for your country's email address.



CAPTAIN SAFETY

IS HERE TO HELP,

TODAY AND EVERY DAY.

30 NOVEMBER IS

COMPUTER SECURITY

Pom⁹B have the LEGO° Life Opp yet?



You can download it today for **FREE** from one of the app stores and sign in with your LEGO Account.





Apple and the Apple logo are trademarks of Apple Inc., registered in the U.S. and other countries. App Store is a service mark of Apple Inc. Google Play is a trademark of

LOOK for this symbol in the Magazine!



When you see it, you'll know that page includes a LEGO set that features Instructions PLUS interactive digital building

 Download the Free LEGO Life app.

instructions!

2 Scan the QR code on the instructions **booklet** of your LEGO set, or enter the set number into the app.



Once that's done. tap on the image of the set you just entered and start building!



Hi, I'm Captain Safetyl

Want to know more about how you can stay safe online? Look for me in the LEGO Life app for tips on

what you and your parents can do to make sure time online is fun and safe for everyone.





Cool Creations

Does your child have an awesome build that they would like to share with other builders?

SEND US YOUR PHOTO!

- 1. Take a photo of your child's awesome build. You might see it on this page in a future issue.
- 2. Go to LEGO.com/magazine.
- 3. Download and complete the Submission Form from LEGO.com/magazine. Then email it along with your photo.

See the Submission Form for the email address.

8 NOVEMBER IS WORLD TOWN PLANNING DAY ... I'M GOING TO BUILD MY HOME IN LEGO° CITY!



THE RESIDENCE OF THE PERSON OF



INTERNATIONAL CIVIL AVIATION DAY IS 7 DECEMBER. I'M GOING TO CELEBRATE BY BUILDING AN AEROPLANE TO HONOUR THE PLANES THAT DELIVER YOUR LETTERS TO US!



Choose your favourite in the LEGO° Life app. #Polls Group



What would you like to see MORE OF in the LEGO Life Magazine next year?







Activities & Building Instructions



Don't have the LEGO Life app yet? You can download it today for FREE from one of the app stores and sign in with your LEGO Account.






Apple and the Apple logo are trademarks of Apple Inc., registered in the U.S. and other countries. App Store is a service mark of Apple Inc. Google Play is a trademark of Google Inc.

20 NOVEMBER IS UNIVERSAL CHILDREN'S DAY! I'M GOING TO CELEBRATE BY LOOKING AT ALL OF THE AMAZING COOL CREATIONS THAT HAVE BEEN SUBMITTED BY AWESOME BUILDERS JUST LIKE YOU! KEEP UP THE GREAT WORK!











Tree-mendous Friends TreehouseKylie, age 10, and Aimee, age 8, New Zealand











The Crazy









Rebuild the world









EXPLORE THE HOGWARTS ASTRONOMY TOWER!

The young witches and wizards of Hogwarts™ study the stars while visiting the Astronomy Tower. Then it's time for Potions class where they try to mix things just right. But now, they are searching for items that have gone missing from the school - a telescope, a potion and more.

Can you help find them?



Draco Malfoy™ is using the telescope to look at the night sky. What could he be plotting?



TIME FOR A PARTY

Club are excited to go to Professor Slughorn's party.





WIZARDING WORLD characters, names and related indicia are © & ™ Warner Bros. Entertainment Inc. WB SHIELD: © & ™ WBEI. Publishing Rights © JKR. (\$20)





Help Harry and the other students find these missing items in the Astronomy Tower!









MEET THE NEW minifigures



LEGO° MINIFIGURES HARRY POTTER" SERIES



Albus Dumbledore

Brilliant and powerful Headmaster of Hogwarts™ School of Witchcraft and Wizardry.



Ron Weasley

Harry Potter's best friend, known for his humour and lovalty.



Ginny Weasley

Youngest of the Weasley children, she came up with the name "Dumbledore's Army."



Young witch with a lion hat that roars, she believes in creatures that even wizards think are myths.



Fred Weasley

Ron's older brother, known for playing pranks and creating inventions.



George Weasley

Twin brother of Fred, whose good business sense made the Weasleys' Wizard Wheezes™ shop a success.



Neville Longbottom™

Gryffindor™ who was an important member of Dumbledore's Army.



Moaning Myrtle

Ghost who haunts the first floor girls' bathroom at Hogwarts.



Harry Potter™

Brave and compassionate boy wizard who opposes the evil Lord Voldemort™.



Griphook

Goblin who worked at Gringotts™ Wizard Bank and wants the Sword of Gryffindor.



Kingsley Shacklebolt

Wizard secretly working for the Order of the Phoenix.



Professor Sprout

Head of the Herbology department at Hogwarts, she goes all-out to look after the plants in her care.



Lily Potter

Mother of Harry Potter who perished protecting her son from Voldemort.



Bellatrix Lestrange

Dangerous Death Eater™ and enemy of Harry Potter who wields the Cruciatus Curse.



James Potter

Father of Harry Potter who fought to save his son from Voldemort.

HARRY POTTER QUIZ

Hermione Granger™

Brilliant and loyal witch, an

expert on spells, potions and

magical creatures.

Do you remember all the facts about Harry Potter's friends and foes? Try answering all these questions - you can write your answers in the spaces provided. (If you need a little help, read the descriptions above.)

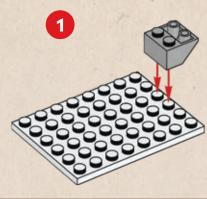
- 5. What was the name of the Weasleys' shop? __ _ _ _ _ _ _ _ _ _ _ _ _ _ _ _ _ _

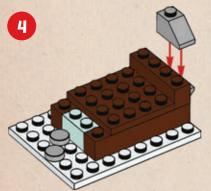
CREATE A GINGERBREAD HOUSE!


Talk about a sweet place to live. This gingerbread house with icing on its roof is for builders with 'great taste'!

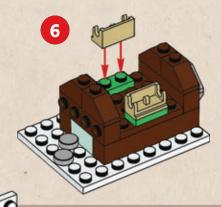
Use these instructions to build your own sweet creation, or create a completely different gingerbread house with colourful bricks from your own LEGO collection!



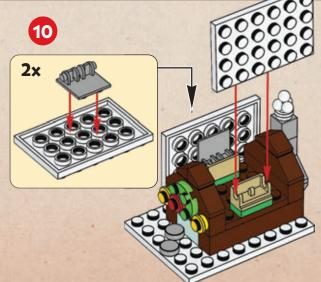


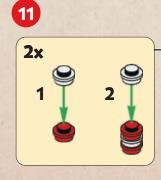










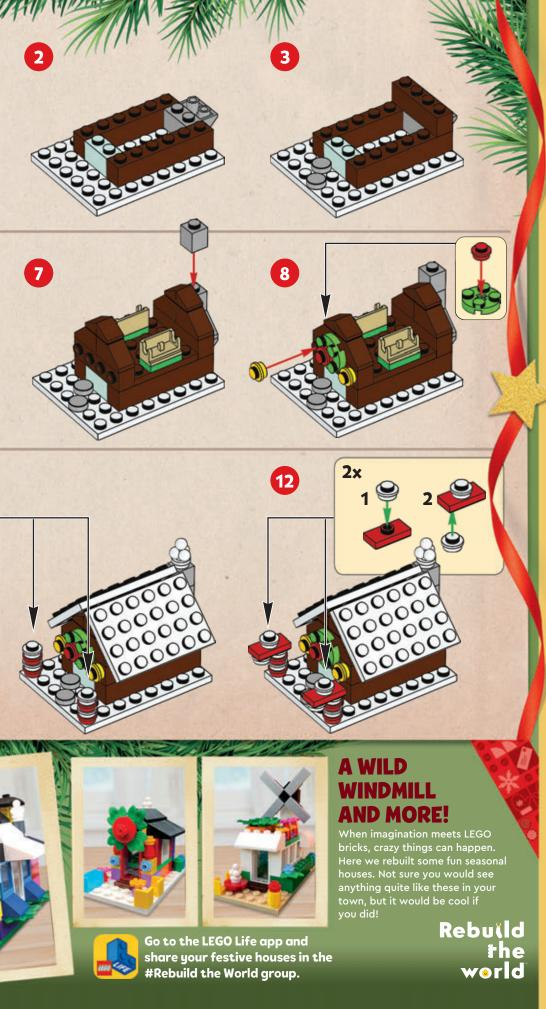


LEGO CLASSIC

BUILD FUN AND FESTIVE HOUSES!

LEGO° Classic Bricks and Houses pieces! You can also rebuild your own models and add your decorations.





SOLUTIONS

LEGO° Super Mario™: Page 2

- 1. Coins
- **2.** 60 seconds
- 3. Jump on him
- 4. In the Start Pipe
- 5. At the flag

Welcome: Page 3
Family and Friends

LEGO NINJAGO*: Pages 8-9Blades of Deliverance

LEGO Creator: Page 10Take five paces from the water's edge on Skull Island

LEGO Technic: Page 17 1. C, 2. C, 3. C

LEGO Harry Potter[™]: Pages 24-25

- 1. Luna Lovegood
- 2. George Weasley
- 3. Moaning Myrtle
- 4. Bellatrix Lestrange
- 5. Weasleys' Wizard Wheezes









VOLUNTEERS
AROUND THE GLOBE
DONATE THEIR TIME AND
THEIR HARD WORK TO REBUILD
THE WORLD AROUND THEM. WE
CELEBRATE ALL THEY DO ON
INTERNATIONAL VOLUNTEER
DAY ON 5 DECEMBER.



